

Texas | Medicaid • Medicare-Medicaid Plan

Supported Employment & Employment Assistance



What is required before enrolling with Wellpoint?

- Tax identification number (TIN)
- National provider identifier (NPI) number
- You can apply for a NPI at https://nppes.cms.hhs.gov/#/
- Once you have applied, you will receive a pin code to proceed

Liability Insurance — \$100K is required per occurrence

W-9 form

Enroll in Texas Medicaid through the Provider Enrollment and Management System (PEMS)

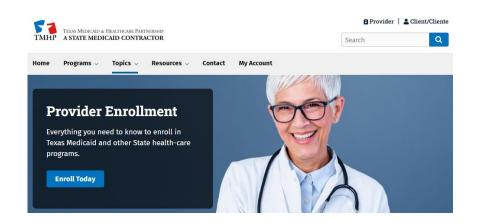





Enrolling in Texas Medicaid through the Provider Enrollment and Management System

Enroll in Texas Medicaid through the Provider Enrollment and Management System (PEMS) site: https://www.tmhp.com/topics/provider-enrollment

Select Enroll Today then Enroll as a Texas Medicaid Provider/Vendor.

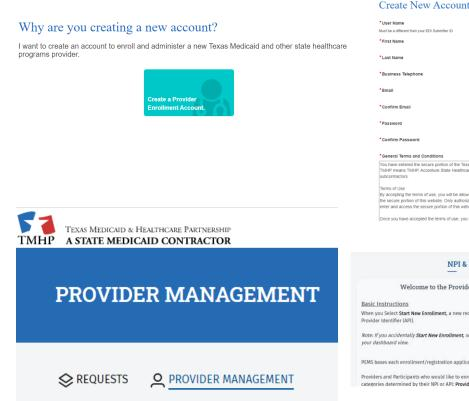







Enrolling in Texas Medicaid through the Provider Enrollment and Management System (cont.)

Select Create a Provider Enrollment Account to create a new provider account.







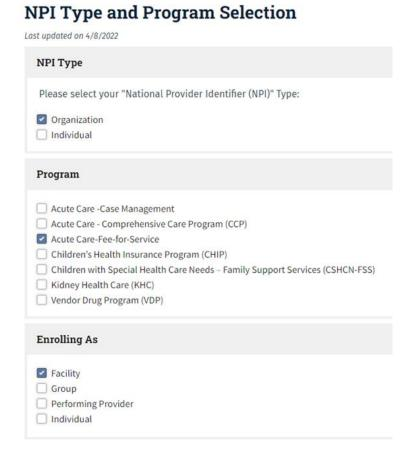






Enrolling in Texas Medicaid through the Provider Enrollment and Management System (cont.)

- Select your NPI type.
- For Program, select
 Acute Care-Fee-for Service.
- Select what type of provider you are Enrolling As.





Enrolling in Texas Medicaid through the Provider Enrollment and Management System (cont.)

Select Provider Type Selection.

Provider Type Selection
Last updated on 4/8/2022
Based on the information you provided (shown at left), you may enroll as one of the following provider types. Select only one option, then click the "Continue" button below.
☐ Ambulance/Air Ambulance
☐ Ambulatory Surgical Center (ASC)
☐ Birthing Center
Catheterization Lab
☐ Chemical Dependency Treatment Facility
Community Mental Health Center
Comprehensive Health Center
Comprehensive Outpatient Rehab Facility (CORF)
☐ Durable Medical Equipment
☐ Family Planning Agency
Federally Qualified Health Center (FQHC)
Freestanding Psychiatric Facility
Freestanding Rehabilitation Facility
Genetics
HCSSA

Hearing Aid
☐ Home Health Agency
☐ Hospital
Hyperalimentation/Total Parenteral Nutrition
☐ Independent Diagnostic Testing Facility (IDTF)
☐ Independent Laboratory
☐ Indian Health Services (IHS)
☐ Maternity Service Clinic
Occupational Therapist (OT)
Opioid Treatment Provider (OTP)
Outpatient Rehabilitation Facility (ORF)
Personal Assistance Services (PCS)
Physiological Lab
Radiation Therapy Center
Radiological Lab
Renal Dialysis Facility
Respiratory Care Practitioner
Rural Health Clinic (Freestanding/Independent)
Rural Health Clinic (Hospital-Based)
SHARS – School, Co-op, or School-Based Health Center
Skilled Nursing Facility
State Supported Living Center (SSLC)
☐ TB Clinic
Vision Medical Supplier (VMS)



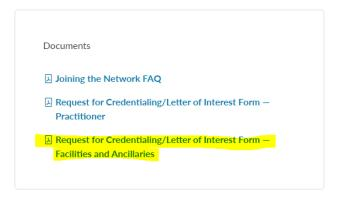
How do I join the Wellpoint provider network?

Go to our provider website to download the online Letter of Interest (LOI) at

https://provider.wellpoint.com/texas-provider/join-our-network:

- Scroll down to Documents
- Complete the Request for Credentialing/Letter of Interest Form Facilities and Ancillaries document
- Attach your current W-9 and liability insurance
- Once completed, email it to the TXCredentialing@amerigroup.com mailbox
- Additionally add:
 - Arlene Salazar: Arlene.Salazar@wellpoint.com
 - Mandie Eichenlaub: Mandie.Eichenlaub@wellpoint.com







How do I join the Wellpoint provider network? (cont.)

Once you have submitted the Letter of Interest (LOI) via email:

- A contracting associate will review your request.
- A demographics form will be sent to the provider to complete and return to the Credentialing specialist.
- If information is missing, the contracting associate will outreach to the provider to obtain the missing documentation.
- Upon review of the completed LOI, we will provide you with the Wellpoint contract.

Once Wellpoint receives the partially signed Wellpoint contract, please allow 30-45 calendar days for execution and implementation of the contract.



Once I become a provider, what should I expect?

Your organization will be assigned a dedicated Provider Relationship Management representative for tailored and ongoing support



You will be provided with a New Provider Orientation and Training, to include things like the referral process, billing information, and required documentation within 30 days of an executed contract.



Additional resources

Texas Health and Human Services (HHSC) training on becoming an employment provider:

https://www.hhs.texas.gov/sites/default/files/documents/services/disability/employment first/becoming-provider-emp-services.pdf



Additional resources (cont.)

Supported employment/employment assistance staffing requirements:

The supported employment service provider must be at least 18 years of age and meet one of the following qualifications:

- 1. Have a bachelor's degree in rehabilitation, business, marketing, or a related human services field and six month's paid or unpaid experience providing employment services to people with disabilities;
- 2. Have an associate's degree in rehabilitation, business, marketing, or a related human services field and at least one year paid or unpaid experience providing employment services to people with disabilities; or
- 3. Have a high school diploma or Certificate of High School Equivalency (General Equivalency Diploma credentials) and at least two years paid or unpaid experience providing employment services to people with disabilities.

The service provider may not be the individual's spouse or the parent of the individual if the individual is a minor.



Contact information

Contracting Director

- Karla Weaver
- Karla.Weaver@wellpoint.com
- 915-283-9231

Provider Experience Manager

- Arlene Salazar
- Arlene.Salazar@wellpoint.com
- 210-319-8899







provider.wellpoint.com/tx/

Medicaid services provided by Wellpoint Insurance Company to members in the Medicaid Rural Service Area and the STAR Kids program and Wellpoint Texas, Inc. to all other Wellpoint members in Texas. Medicare-Medicaid Plan services provided by Wellpoint Texas, Inc.

TXWP-CDMMP-033388-23 | August 2023